Holy Cross Hospital – North Addition

Fall 2005 Phil Mackey





Existing Design





Existing Design

Building Functions:

◆ 1st floor consists of the new main entrance/lobby, concourse, conference center with multi-purpose room, and gift shop which aims to circulate people both exiting, entering, and traveling between wings within the hospital

 \diamond 2nd floor houses the new obstetrician exam wing and is directly connected to existing hospital corridors

 \diamond 3^{\rm rd} floor houses the new gynecological exam wing and is directly connected to existing hospital corridors

 \diamond 4th floor is currently not occupied but will be fitted-out at a later date and is directly connected to existing hospital corridors



Existing Design







Schematic Design





Lighting Inspiration

- ♦ Historically ill were sent to tropics to recover
- ♦ Bright surroundings
- ♦ Light, "airy" mood
- Light levels + physical geometry determine intimacy/public spaces
 Clean, fresh feel to
- location







Main Lobby Background Space Tasks:

Main corridor that connects concourse/ new addition/existing hospital
Personal interaction including an informational/security desk

Finishes:

- South and West Walls
 Floor to ceiling glass
- ♦ North Wall
 - Light brown wood paneling
- ♦ East Wall
 - Blue mosaic curved art wall



♦ Floor


Light brown wood tile, carpet

Ceiling

4ft x 4ft white ceiling panels, white gypsum



Main Lobby



Design Concepts:

 Provide proper vision adjustment through exterior to interior transition

♦ Draw attention to key functions of the space

 Provide adequate facial modeling for interaction

 Open up the area to show it is both a circulation as well as a meeting space

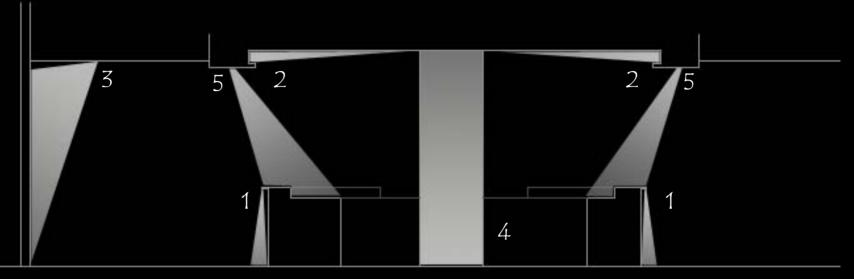
Design Targets:

Target Illuminance:		20 fc H
		10 fc V
CCT:	3500K	

4000K on blue art wall



Main Lobby Section



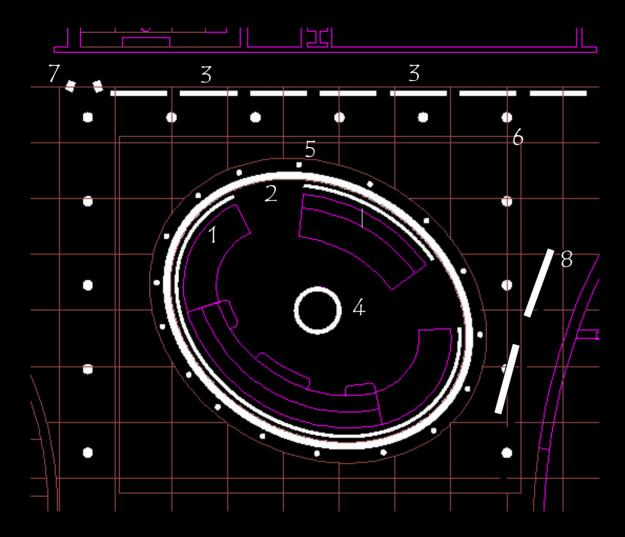
- 1. Flexible linear fluorescent wall wash washing the front of the information desk
- 2. Flexible fluorescent cove
- 3. Recessed linear wall wash lightly washing the north wall
- 4. LED linear source in air gap backlighting a translucent film on exterior of column

5. MR16 pinhole recessed adjustable downlight lighting the elliptical help desk from the elliptical bulkhead above





Main Lobby Plan



|O|

- 1. Flexible linear fluorescent wall wash washing the front of the information desk
- 2. Flexible fluorescent cove
- 3. Recessed Dinear wall wash lightly washing the north wall
- 4. LED linear source in air gap backlighting a translucent film on exterior of column
- 5. MR16 pinhole recessed adjustable downlight lighting the elliptical help desk from the elliptical bulkhead above
- 6. Recessed fluorescent downlights for general illumination
- 7. Adjustable incandescent spotlight highlighting the art wall
- 8. Recessed linear wall wash grazing the curved art wall





Registration Background

Space Tasks:

- Day Surgery Registration/Check-in
- Personal interaction between hospital personnel and patient
- Fine print reading imperative with consistent VDT use

Finishes:

- South Wall
 Light brown wood paneling
- ♦ North Wall

Glass, portions etched

♦ East and West Walls

Open to main lobby and concoursel



♦ Floor

Orange-brown carpet

♦ Ceiling

2 ft x 2ft white acoustical ceiling tile, white gypsum


♦ Partitions

Matte gray, perforated metal



PENN<u>State</u>

Registration



Design Concepts:

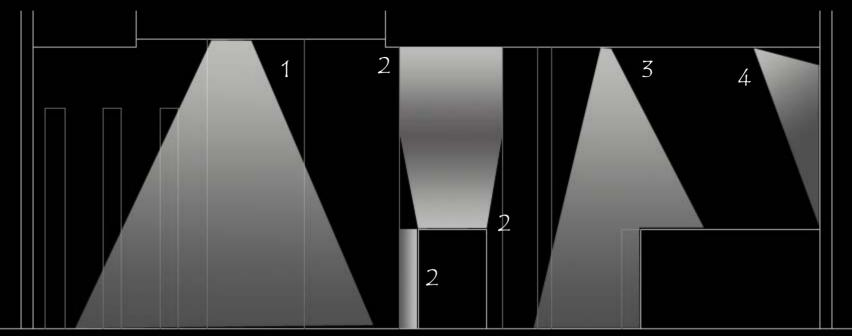
- Highlight the vertical geometric partitions
- ♦ Draw attention to the main function of the space
- ♦ Provide adequate facial modeling for interaction
- Frame the back of the partitioned work spaces by accenting the curved back wall

Design Targets:

Target Illuminance:		30 fc H at desks	
		10 fc H at corridor	
CCT:	3500K		
		3000K grazing wooden paneled wall	



Registration Section

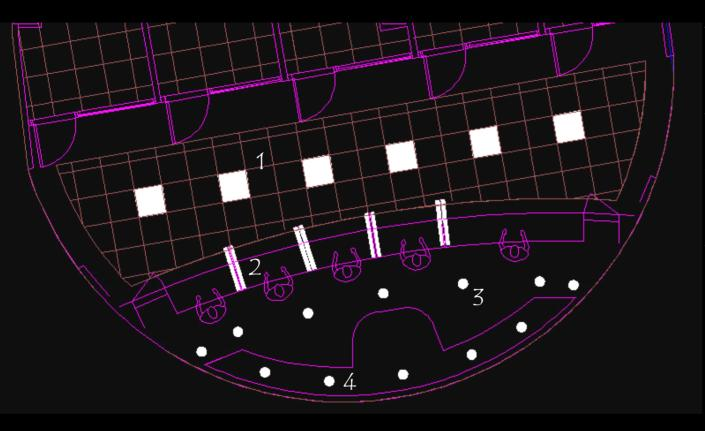


- 1. Recessed direct/indirect 2x2 linear fluorescents for ambient light
- 2. LED linear source with curved shield
- 3. Recessed fluorescent downlight for ambient light
- 4. Linear fluorescent wall wash lighting the wood paneled back wall





Registration Plan



- Recessed direct/indirect
 2x2 linear fluorescents for ambient light
- 2. LED linear source with curved shield
- Recessed fluorescent downlight for ambient light
- Linear fluorescent wall wash lighting the wood paneled back wall





Multi-Purpose Room Background

Space Tasks:

- I Guest lecturers, presentations, hospital staff events, etc.
- Personal interaction between participants
- Proper lighting levels on speaker/podium
- Flexibility with scene selection to accommodate a variety of events

Finishes:

- ♦ Walls
 - Tan painted gypsum
- ♦ SE Corner Walls
 - Floor to ceiling glass

♦ Floor

Royal blue carpet

♦ Ceiling

2 ft x 2ft white acoustical ceiling tile, white gypsum







Multi-Purpose Room



Design Concepts:

- ◊ Provide flexible, dimmable general lighting
- ♦ Highlight walls to add extra depth/texture to space
- Provide adequate facial modeling for interaction
- Provide adjustable spot lighting for presentations

Design Targets:

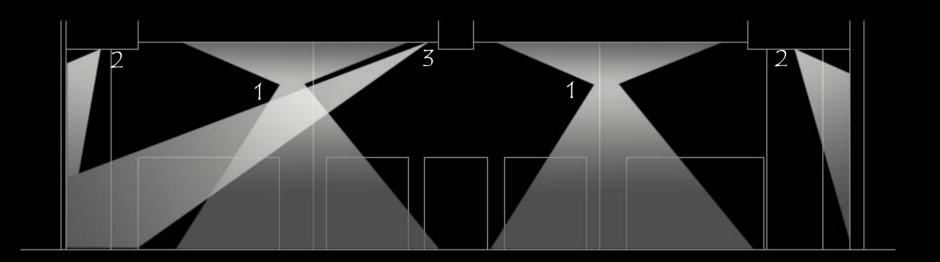
Target Illuminances:30 fc H for reading60 fc V on presenter

CCT: 3500K





Multi-Purpose Section

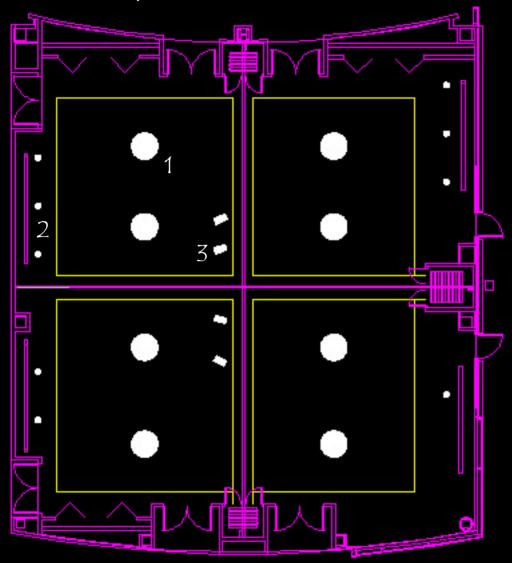


- 1. Decorative pendant indirect/direct fluorescent for ambient light
- 2. Recessed circular fluorescent wall wash lighting walls
- 3. Adjustable tight-angle spot





Multi-Purpose Plan



- 1. Decorative pendant indirect/direct fluorescent for ambient light
- 2. Recessed circular fluorescent wall wash lighting walls
- 3. Adjustable tight-angle spot





Exterior Background

Space Tasks:

- Highlight entrance façade to draw visitors to main entrance
- Create a "beacon" for the community to locate
- Personal interaction at pick-up/drop-off area

Finishes:

- ♦ Ground Level South Wall
 - Floor to ceiling glass
- ◊ Upper Floors South Wall
 - Tinted glass façade with structural steel frame



- ♦ East and West Walls Light gray efis panels
- ♦ North Wall
 - Connected directly to existing hospital





Exterior



20

Design Concepts:

◇ Flood light west and east portions of the new wing to frame new addition from the ground and roof with adjustable cut-off fixtures

 Linear LED sources under structural members of awning to provide general entrance illumination while calling attention to main lobby entrance

 Wall wash 4-story atrium with mesh screen and interior fluorescent wall washers

♦ Grazing the two exterior columns flanking the entrance with downlights

PENNSTATE

